

# SAGINAW COUNTY BOARD OF COMMISSIONERS

Michael J. Hanley, Chair Susan A. McInerney, Vice Chair Cheryl M. Hadsall Katie A. Kelly Kirk W. Kilpatrick Dennis H. Krafft Carl E. Ruth Chuck M. Stack James G. Theisen Robert M. Woods, Jr. Patrick A. Wurtzel



# SAGINAW COUNTY BOARD OF HEALTH

Judith Lincoln, Chair
Calvin Williams, Vice Chair
Barbara Kemp-Lauria, Secretary
David Gamez
Cheryl Hadsall
Susan McInerney
Charles Mueller, M.D.
Timothy Novak
Gene Nuckolls



# **Dear Citizens of Saginaw County...**

On behalf of the Saginaw County Board of Commissioners, Board of Health, and Department staff, I am pleased to present this 2016 Annual Report highlighting the activities and services of your Saginaw County Department of Public Health.

In 2016 SCDPH continued to provide services to protect and promote the public's health despite challenges faced with budget concerns. These services range from environmental health inspections of restaurants, wells, and septic

systems to clinical services such as family planning, immunizations, and WIC. We are able to provide well over 50 community services within 13 program areas because the passionate and committed staff within SCDPH.

The department's strategic planning committee worked throughout the year to reaffirm our mission "to protect and promote the public's health and well-being" and vision "to be a valued leader, partner, and service provider buiding a healthy community." From this framework we determined national benchmarks of success for which we will hold ourselves accountable. Performance indicators and measurements now serve as our guide to help fulfill our vision. This new concept called Performance

Management was fully integrated into our planning process and will continue to be expanded as necessary. To view our performance measures visit the publications page at <a href="https://www.saginawpublichealth.org">www.saginawpublichealth.org</a>.

The department also expanded use of technology through digital marketing and social media to provide safe sleep education to the public. Digital advertisements were created using targeted mobile device technology to



reach Saginaw area residents. This campaign delivered over 1.4 million ads to mobile devices in Saginaw. Additionally, created facebook ads reached over 160,000 people within two months and of those reached 20,000 people were engaged in our educational efforts.

As we look forward into 2017 and beyond SCDPH is excited to engage within our community to build the necessary partnerships and seek resources to carry out our very important work to protect and promote Saginaw's health.

Sincerely,

Christina Harrington, M.P.H. Acting Health Officer

989.758.3818

charrington@saginawcounty.com

# **H**IGHLIGHTS

The SCDPH initiated the 7th cycle of strategic planning for the department. Staff were involved in determining the mission, vision, values, and goals for the department moving forward. During this process new benchmarks of performance modeled after the national Public Health Accreditation Board standards were incorporated into the plan.

As a result of the immunization waiver education state requirements, Saginaw County ranks 5th in the State for the lowest immunization waiver rates. This year alone staff conducted 168 waiver education sessions, reuslting in an overall immunization waiver rate of 1.4%. This is down 2% from the previous year.

WIC staff implemented online nutrition education for WIC clients allowing for convenient and timely self-paced education to maintain program compliance. This has created program efficiencies and better accommodates working adults.

The department embarked on a regional effort with Midland, Bay, and Gratiot counties to implement a web-based mapping application that enables Environmental Health Specialists to plot the locations of water wells, septic systems, and other physical features on existing GIS maps. This allows for timely inspections and enhances use of technology in the field.

The Laboratory collaborated with Sanilac County to develop a process for after-hour water sample submissions. laboratory received over 30 samples within 4 months and

performed 214 tests on those samples.

Through grant funding from the Michigan Department of Health and Human Services (MDHHS) the department was able to provide **safe sleep** training, education, and outreach to the public. Registered Nurses provided in-home safe sleep training and resources (such as pack-n-plays) to first-time pregnant moms. A new digital social marketing strategy was implemented to target safe sleep education to Saginaw residents. Targeted mobile device technology allowed for content appropriate ads to mobile devices which resulted in 1.4 million ads delivered with 3,389 safe sleep website page visits in 7 months. Facebook ads reached 167,062 people with 20,439 post engagements and 3,708 post clicks to view safe sleep education.

Environmental Health protection continues to partner with the Mid Michigan Waste Authority (MMWA) to collect household hazardous waste and pesticides. This year 8,369 lbs. of pesticides/herbicides, 18,965 lbs. of household hazardous waste, and 2,633 lbs. of unwanted medications were collected. In total, more than 63 tons of hazardous waste was diverted from local landfills and waterways.

SCDPH Laboratory provided sample collections, packaging and shipping for **Zika testing**. One special case involved an Atlanta resident visiting Saginaw County. Due to the small window of opportunity from exposure to when Zika is most likely detected, SCDPH worked with CDC and MDHHS to get the samples collected and sent.

The Laboratory's random **drug screening ColorCode** program continues to serve as a value not only to the Court system but also to individuals. A client, who had past history of drug use, was fighting for custody of her child. She came into the lab to have herself drug tested and became aware of the ColorCODE program. She voluntarily enrolled into the program and after 12 months of testing, she shared the results with her lawyer and Friend of the Court to regain custody of her child.

> \$1,625,934 \$301.821 \$157,964 \$1,416,084 \$523,542 \$995,664 \$4,533,600 \$3,509,635

\$799,796

# **FINANCES**

EXPENDITURES

WIC

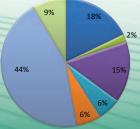
Revenues						
		Fiscal Year				
		2016	2015	2014		
	State	\$1,953,463	\$2,523,629	\$2,277,767		
	Federal	\$1,968,049	\$2,135,460	\$3,443,744		
	Local (County Appropriation)	\$1,519,046	\$1,399,357	\$1,474,142		
	Other Taxes (PA2 & Tobacco)	\$0	\$173,753	\$302,902		
	Fees & Reimbursements	\$3,601,039	\$3,871,163	\$6,365,485		
	Fund Balance	\$175,045	\$2,618,454	\$0		
Total Revenues		\$9,216,642	\$12,721,816	\$13,864,040		

\$776,695

\$701,012



			riscai i eai	
		2016	2015	
	Administration	\$1,651,055	\$1,700,018	
	Dental	\$0	\$294,173	
	Emergency Preparedness	\$178,119	\$158,610	
	Environmental Health	\$1,413,182	\$1,444,822	
	Health Center Building	\$538,897	\$538,555	
	Laboratory	\$570,952	\$910,491	Ī
	Personal & Preventive Health	\$4,087,742	\$3,647,214	
	Substance Abuse	\$0	\$3,326,921	Ī



# PROGRAMS CONTRACTOR OF SERVICES

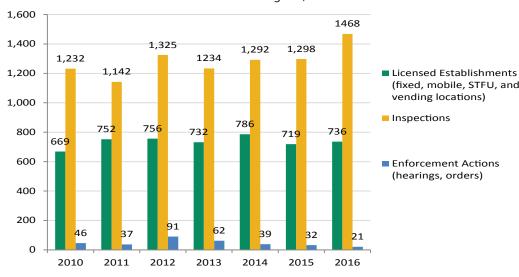
**Environmental Health Services** inspects and assures the safety of a variety of public places from restaurant and swimming pools to private wells and septic systems. Specialized services include household hazardouds waste collections, pest control, and other disease prevention activities.

	Fiscal Year		
Food Service Program	2016	2015	2014
Licensed Establishments (fixed, mobile, STFU, and vending locations)	736	719	786
Inspections	1,468	1,298	1,292
Enforcement Actions (hearings, orders)	21	32	39
Temporary Food Licenses	420	425	443
Waste Program			
Sewage System Permits Issued (residential and commercial)	165	168	151
Evaluations (performance/mortgage/preliminary)	26	30	34
Landfill Inspections	43	56	31
Clean Sweep Collections (lbs. collected)	8,396	10,600	8,771
Mercury Collections (lb.s collected)	744	392	3
Household Special Waste Collections (lbs. collected)	18,965	80,283	19,448
Electronic Waste Collections (lbs. collected)	0	0	0
Pharmaceutical Collections (lbs. collected)	2,633	2,885	2,294
Water Program			
Residential Well Permits Issued	111	127	105
Number of Abandoned Wells Plugged	59	65	46
Public Swimming Pool & Spa Inspections	98	149	78
Shelter & Indoor Air Quality			
Day Care & Adult Foster Care Inspections	54	47	57
Radon Kits Distributed	251	304	816
Elevated Blood Lead Level Investigations	0	1	5
Education			
Participants (septic installers, food handlers, temporary food vendors)	169	125	143
Complaint Investigations			
Total Complaints Received	180	220	546

**Laboratory Services** performs a variety of tests for water quality, urine drug screening and sexually transmitted infections.

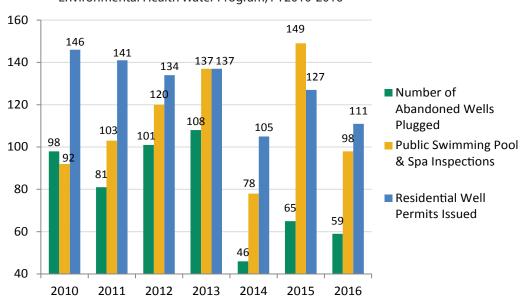
	Fiscal Year				
Tests Performed	2016	2015	2014		
Microbiology	1,706	14,585	17,528		
Serology	1,374	1,753	1,541		
Water	13,953	14,704	13,949		
Drugs of Abuse	5,993	20,883	30,507		

### Environmental Health Food Service Program, FY2010-2016





#### Environmental Health Water Program, FY2010-2016





### Environmental Health Complaint Investigations, FY2010-2016





■ Total



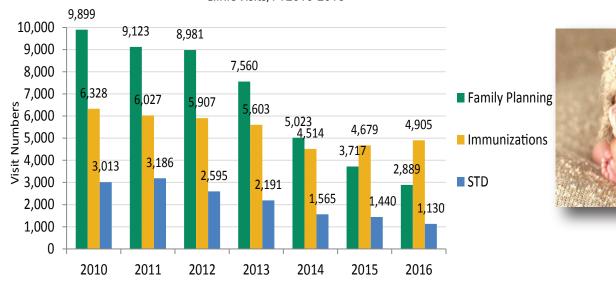
**Personal and Preventive Health Services** provides a wide array of newborn, child, and adult health care services. These include health screenings, communicable disease control, family planning, immunizations, hearing and vision screening, nutrition education and counseling, and many other specialized health services for Saginaw County residents.

	Fiscal Year				
Immunization Program	2016	2015	2014		
Number of Clinic Visits	4,905	4,679	4,514		
Immunizations Administered	8,153	8,121	7,886		
County Immunization Coverage Level (children 19-36 months of age)	74%	75%	75%		
Family Planning Program					
Number of Clinic Visits	2,889	3,717	5,023		
STD/HIV Program					
Number of Clinic Visits (excluding HIV)	1,130	1,440	1,565		
Number of HIV Tests Performed	878	947	882		
Hearing and Vision Program					
Number of Children Screened for Hearing	11,778	12,017	12,680		
Number of Children Screened for Vision	11,677	11,894	12,177		
Nurse-Family Partnership Program					
Number of Visits	1,164	1,077	908		
Communicable Disease Program					
Number of TB Tests Completed	1,132	1,276	1,184		
Children's Special Health Care Program					
Average Monthly Enrollment	654	677	694		
Women Infants & Children (WIC) Supplemental Nutrition Program					
Average Monthly Enrollment	4,518	4,822	4,948		

**Health Promotion and Communications** manages the Department's public information, marketing, and public relations efforts, and coordinates emergency preparedness planning and response.

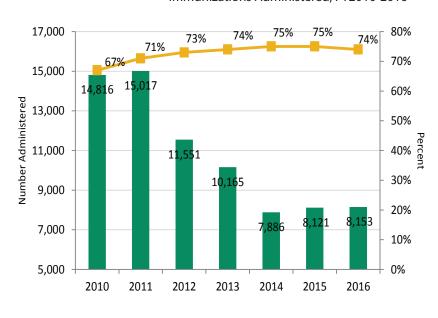
Health Education Outreach Events 2016  18	2015 13	2014
Health Education Outreach Events 18	13	Δ1
	13	
Number of People Served 3,497	12,220	11,420
Educational Literature Distributed 5,428	2,242	7,474

#### Clinic Visits, FY2010-2016



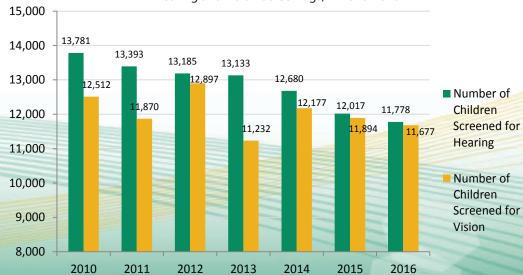


### Immunizations Administered, FY2010-2016





# Hearing and Vision Screenings, FY2010-2016

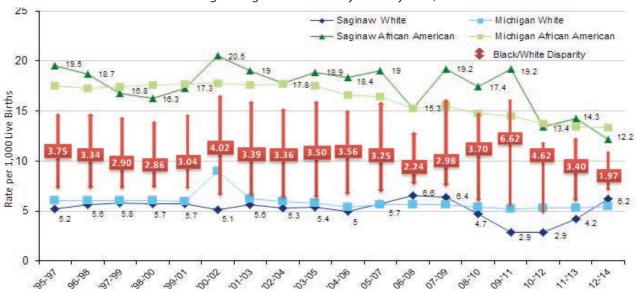




# COMMUNITY HEALTH IMPROVEMENT PLAN PRIORITIES SELECTED INDICATORS

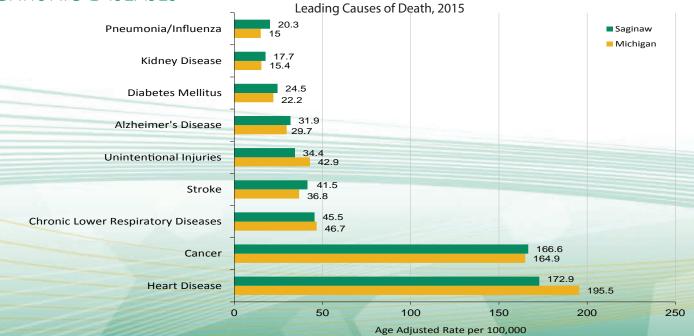
# Infant Mortality

Three-Year Moving Average Infant Mortality Rates by Race, 1995-2014



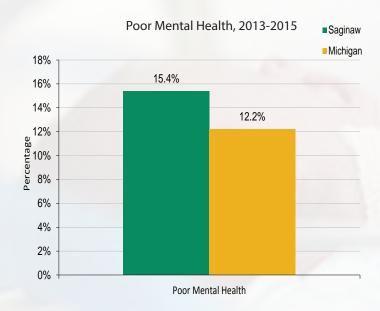
Source: 2002-2011 Geocoded Michigan Death Certificate Registries; 2013-2014 Michigan Death Certificate Registries. 2002-2014 Geocoded Michigan Birth Certificates Registries, Division of Vital Records & Health Statistics, Michigan Department of Health & Human Services

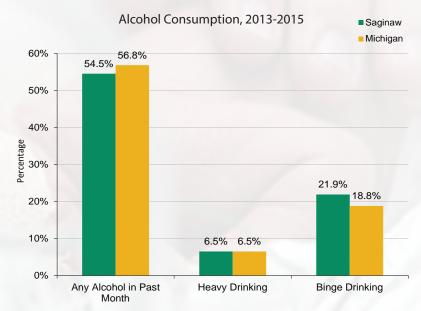




Source: 2015 Michigan Death Certificate Registry. Division of Vital Records & Health Statistics, Michigan Department of Health & Human Services

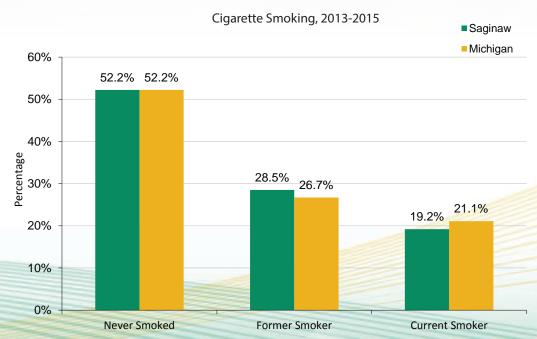
# BEHAVORIAL HEALTH



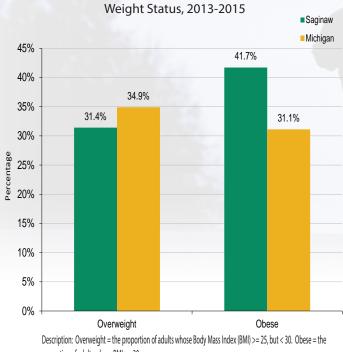


Description: The proportion of adults who reported 14 or more days, out of the previous 30, on which their mental health was not good, which includes stress, depression, and problems with emotions. Source: 2013-2015 Michigan Behavorial Risk Factor Survey Regional & Local Health Department Estimates

Description: Binge (consuming 4 (women) or 5 (men) alcoholic beverages on a single occassion in the past 30 days) plus heavy (drinking more than one (women) or 2 (men) drinks per day on average) drinking Source: 2013-2015 Michigan Behavorial Risk Factor Survey Regional & Local Health Department Estimates

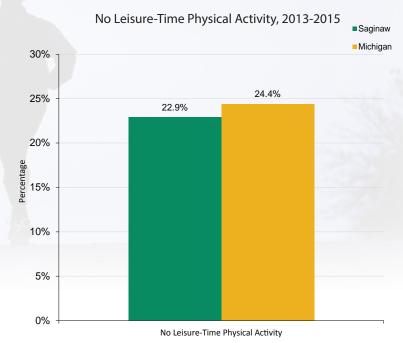


Description: Current Smoker = the proportion of adults who reported that they had ever smoked at least 100 cigarettes in their life and that they smoke cigarettes now, either every day or on some days. Former Smoker = the proportion of adults who reported that they had ever smoked at least 100 cigarettes in their life, but they do not smoke cigarettes now. Source: 2013-2015 Michigan Behavorial Risk Factor Survey Regional & Local Health Department Estimates



porportion of adults whose BMI >= 30.

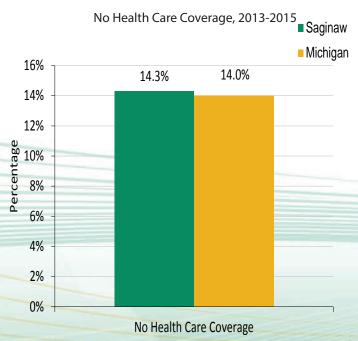
Source: 2013-2015 Michigan Behavorial Risk Factor Survey Regional & Local Health Department Estimates



Description: No Leisure-Time Physical Activity = the proportion of adults who reported no participation in any leisure-time physical activities or exercise during the past month.

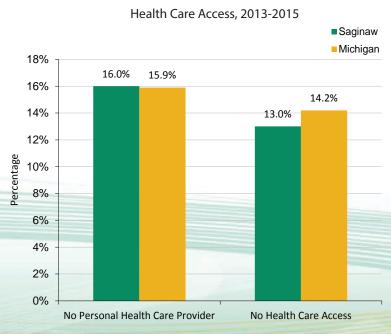
Source: 2013-2015 Michigan Behavorial Risk Factor Survey Regional & Local Health Department Estimates

# Emerging Models of Health Services Delivery



Description: Among adults aged 18-64 years, the proportion who reported no health care coverage, including health insurance.

Source: 2013-2015 Michigan Behavorial Risk Factor Survey Regional & Local Health Department Estimates



Description: The porportion of adults who reported no personal doctor or health care provider, and the porportion of adults who reported in the past 12 months a time when they needed to see a doctor but could not due to cost. Source: 2013-2015 Michigan Behavorial Risk Factor Survey Regional & Local Health Department Estimates

# REPORTABLE DISEASES IN SAGINAW COUNTY

Discours Cream	Discoss	2016	2015	2014	2012	2012
Disease Group AIDS/HIV	Disease AIDS, Aggregate	2016 0	0	2014	2013 14	2012 8
AIDS/HIV	AIDS/HIV Subtotal	0	0	2	14	8
Foodborne	Campylobacter	18	12	10	11	8
Foodborne	Cryptosporidiosis	13	8	4	9	10
Foodborne	Giardiasis	4	4	12	8	11
Foodborne	Listeriosis	1	1	0	0	0
Foodborne	Norovirus	45	62	4	3	0
Foodborne	Salmonellosis	20	16	16	15	17
Foodborne	Shiga toxin-producing Escherichia coli(STEC)	0	3	2	3	30
Foodborne	Shigellosis	54	6	12	1	0
Foodborne	Foodborne Subtotal	155	112	60	50	76
Influenza	Flu Like Disease*	5,940	6,342	8,134	11,319	11,843
Influenza	Influenza	608	52	71	319	132
Influenza	Influenza Subtotal	6,548	6,394	8,205	11,638	11,975
Meningitis	Meningitis - Aseptic	21	19	7	17	7
Meningitis	Meningitis - Bacterial Other	2	6	5	1	3
Meningitis	Streptococcus pneumoniae	24	24	9	8	3
Meningitis	Meningitis Subtotal	47	49	21	26	13
Other	Coccidioidomycosis	2	3	0	0	0
Other	Gastrointestinal Illness*	4.064	3,617	1,481	4,732	5,532
Other	Guillain-Barre Syndrome	1	1	0	0	2
Other	Head Lice*	239	254	172	496	539
Other	Histoplasmosis	9	13	4	1	6
Other	Kawasaki	1	2	1	0	0
Other	Legionellosis	7	7	11	7	4
Other	Psittacosis	1	0	0	0	0
Other	Q Fever Chronic	1	0	0	0	0
Other	Strep Throat*	14	359	462	1,119	1,639
Other	Streptococcus pneumoniae, Drug Resistant	0	0	0	5	1
Other	Unusual Outbreak or Occurrence	1	11	7	2	1
Other	Other Subtotal	4,340	4,267	2,138	6,362	7,729
Rabies	Animal Bite	167	110	84	35	59
Rabies	Animal	1	0	0	0	0
Rabies	Rabies Subtotal	168	110	84	35	59
STD	Chlamydia (Genital)	1.005	1 276	1 211	1 101	1 220
STD	Gonorrhea	1,085 394	1,276 364	1,211 335	1,181 269	1,239 251
STD	Syphilis - All Forms	5	7	333 7	11	9
STD	STD Subtotal	1,484	1,647	1,553	1,461	1,499
		4	7	6	2	9
Tuberculosis Tuberculosis	Mycobacterium - Other Tuberculosis	4	3	0	1	1
Tuberculosis	Tuberculosis Subtotal	8	10	6	3	10
		U	10			
VPD	Chickenpox (Varicella)	1	1	0	3	0
VPD	Pertussis	0	4	3	1	0
VPD	Shingles	7	10	8	1	0
VPD	Varicella-Zoster Infection, Unspecified	0	0	8	1	7
VPD	Vaccine Preventive Disease Subtotal	8	15	19	6	7
Vectorborne	Dengue Fever	0	1	1	0	0
Vectorborne	Lyme Disease	1	0	0	0	0
Vectorborne	Malaria	1	0	0	0	0
Vectorborne	Vectorborne Subtotal	2	1	1	О	О
Viral Hepatitis	Hepatitis A	3	3	1	1	3
Viral Hepatitis	Hepatitis B, Acute	0	0	0	0	6
Viral Hepatitis	Hepatitis B, Chronic	14	16	13	20	25
Viral Hepatitis	Hepatitis C, Chronic	116	87	145	143	136
Viral Hepatitis	Viral Hepatitis Subtotal	133	106	159	164	170

<sup>\*</sup> denotes there has been change in reporting criteria for this disease

Source: Michigan Disease Surveillance System (MDSS), Report 4: 5 Year History



# www.SaginawPublicHealth.org

Christina A. Harrington, M.P.H.. - Acting Health Officer Russell L. Bush, M.D., M.P.H. - Medical Director

# Mission/Vision

### MISSION

To protect and promote the public's health and well-being

## VISION

To be a valued leader, partner, and service provider building a healthy community

# GOALS

We will provide excellent customer service.

We will promote awareness of public health issues and the services provided by SCDPH.

We will seek resources to support agency infrastructure, programs, and interventions.

We will assure a competent and valued public health workforce.

We will provide assessment, assurance, and policy development to meet the public health needs of our community.

We will actively engage in community partnerships to identify and address community health needs.

# VALUES

Accountability
Dedication
Diversity
Excellence
Integrity
Respect
Teamwork

# Locations

### SAGINAW

Bennie T. Woodard, Jr. Public Health Center 1600 N. Michigan Avenue Saginaw, MI 48602 989.758.3800

### FRANKENMUTH

Covenant HealthCare Building 600 N. Main Street Frankenmuth, MI 48734 989.758.3840

# BIRCH RUN

Edward McNamara Health Center 8425 Main Street Birch Run, MI 48415 989.624.9664

### HEMLOCK

Covenant HealthCare Building 16440 Gratiot Road Hemlock, MI 48624 989.758.3840

## CHESANING

Rehmann Health Center 147 S. Saginaw Street Chesaning, MI 48616 989.845.3911

# St. CHARLES

St. Charles Health Center 120 N. Vine Street St. Charles, MI 48655 989.865.9400