2013 ANNUAL REPORT Be wise. Be well.



SAGINAW COUNTY DEPARTMENT OF PUBLIC HEALTH

protecting and promoting the public's health since 1928

The Bennie T. Woodard, Jr. Public Health Center

OUR

CHECK W.SAGIN

1600

OUR MISSION

To protect and promote the public's health and well-being

OUR VISION

To be a recognized leader and valued partner in our diverse community providing quality services and health resources

OUR VISION PRIORITIES

We will make a measurable impact in improving the health of our community. We will advocate for health equity.

We will partner with other community organizations. We will maintain a customer-focused culture. We will promote awareness of our department and services. We will maintain an environment that values employees. We will assure a competent public health workforce. We will build a culture of quality improvement. We will promote effective internal collaboration.

OUR GUIDING PRINCIPLES & VALUES

Accountability Dedication Diversity Excellence Integrity Respect Teamwork

2 | www.saginawpublichealth.org

SAGINAW COUNTY BOARD OF COMMISSIONERS

Michael J. Hanley, Chair Susan A. McInerney, Vice Chair Katie A. Greenfelder Cheryl M. Hadsall Kirk W. Kilpatrick Dennis H. Krafft Carl E. Ruth Chuck M. Stack James G. Theisen Robert M. Woods, Jr. Patrick A. Wurtzel



Saginaw County Board of Health

Gene Nuckolls, Chair Deb Kestner, Vice Chair Judi Lincoln, Secretary Barb Kemp-Lauria Charles Mueller, M.D. Timothy Novak Calvin Williams



A message from the Health Officer...

On behalf of the Saginaw County Board of Commissioners, Board of Health, and Department staff, I am pleased to present this 2013 Annual Report highlighting the activities and services of the Saginaw County Department of Public Health. Looking back, 2013 saw significant steps toward our organizational vision of being "a recognized leader and valued partner" in fulfilling our statutory obligation to prevent disease and promote and protect the public's health. Such steps included collaboration with partner organizations on developing a centralized

community "hub" to better coordinate services for residents needing maternal/infant and early childhood home visiting services or assistance with navigating healthcare and social services "pathways." We also provided shared leadership to the triennial update of the County's Community Health Needs Assessment (CHNA) and preparation for the next iteration of the "Saginaw County Roadmap to Health" Community Health Improvement Plan (CHIP). Department staff remained actively engaged with the ongoing activities of the CHIP Action Groups.

Looking forward, the SCDPH will remain true to our mission, vision and values in providing the essential local public health services outlined in this report. Our dedicated staff is committed to accountable stewardship of the talent and financial resources available to us. We are excited about completing work on a new strategic plan for the Department in 2014 that will guide our work over the next few years. The transformational opportunities for population health and governmental public health services in the era of the national Affordable Care Act are considerable, and we look forward to navigating our way.

Please join us on the road to making Saginaw County the healthiest place to grow up and grow old! Contact me if you have questions or ideas about how we might improve our work, or how you might become involved. I would be happy to hear from you.

Sincerely,

AmkMu Kellar

John D. McKellar, M.P.A. Health Officer 989.758.3818 jmckellar@saginawcounty.com



Public Health

Communities

Health Care Delivery Systems

HIGHLIGHTS 2013

Governmental Public Health Infrastructure

Assuring the Conditions for Population Health Employers and Businesses

Academia

The Media

The Health Department's website, at <u>www.saginaw-publichealth.org</u>, was totally redesigned to be more user friendly for County residents to access information and services. Additionally, restaurant inspection reports are now available to the public on the website by clicking on "food service info" on the home page. A registry of housing made lead-safe through the Department's Healthy Homes and Lead Hazard Control Program is also available by searching under "programs and services."

The Public Health Laboratory upgraded its equipment and capacity to do testing for drugs of abuse in response to increased demand from the substance abuse treatment provider and criminal justice communities.

A recent change in Michigan law requires the Health Department's Substance Abuse Coordinating Agency function to be transferred to the Community Mental Health Authority no later than October 1, 2014. Planning for a smooth transition was begun.

The Healthy Homes and Lead Hazard Control Program implemented a quality improvement (QI) process that streamlined its competitive bid process and decreased project completion timeframes by 50%. The SCDPH Substance Abuse Coordinating Agency received a Partnership for Success grant to address underage drinking and prescription drug misuse and abuse among 12-25 year olds. The Coordinating Agency also provided Strengthening Families and Communities that Care evidence-based trainings for community partners.

The Health Department actively engaged with community partner agencies in federal and state grant-funded work to create a centralized "hub" for intake, referral and data management to better coordinate services for residents needing maternal/infant and early childhood home visiting services or assistance with navigating healthcare and social services "pathways." The Department became a care coordination site for the Saginaw Pathways to Better Health program and added two new Community Health Worker positions.

protecting and promoting the public's health since 1928

The Health Department piloted a quality improvement (QI) staff mentoring project that initiated QI across all Divisions. Mentors assisted staff in learning and applying QI principles and practices to increase operational efficiency and effectiveness of SCDPH services.

The Women, Infants and Children (WIC) Supplemental Nutrition Program received special recognition by federal auditors on the implementation of quality improvement to standardize nutrition education processes within the program leading to an increase in nutrition education sessions by clients.

The WIC breastfeeding support program continued to increase breastfeeding initiation rates among WIC clients for a second year in a row, to 86%, exceeding the state average of 61%. This program also received a grant from the Saginaw Community Foundation to support continued breastfeeding initiatives in the County.

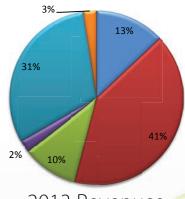
WIC nutrition program staff arranged for two Downtown Saginaw Farmers' Market days in the parking lot of the Health Department this summer. Promotion with clients and neighboring businesses made for successful "project fresh" events.

FINANCIAL STATEMENT **R**EVENUES

The Immunization Program approved the distribution of over 54,000 doses of vaccine to area health care providers through the Department's role in the Vaccines for Children (VFC) Program which provides vaccines at no cost to children who might not otherwise be vaccinated because of inability to pay.

The Health Department sponsored its first ever public health fair during National Public Health Week to highlight the public health system partners in Saginaw. The fair focused on better health outcomes for residents through the promotion of the Michigan Healthier Tomorrow Campaign and provided screenings for over 100 residents. Information on the Affordable Care Act was also presented.

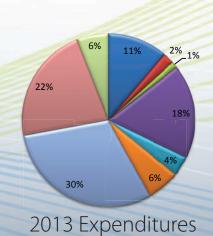
		Fiscal Year				
		2013 2012 2011				
	State	\$1,910,413	\$1,581,160	\$1,641,770		
	Federal	\$6,046,845	\$6,319,889	\$6,552,205		
	Local (County Appropriation)	\$1,519,046	\$1,519,046	\$1,519,046		
	Other Taxes (PA2 & Tobacco)	\$344,026	\$676,986	\$567,574		
	Fees & Reimbursements	\$4,542,253	\$3,664,389	\$3,823,755		
	Fund Balance	\$355,909	\$339,630	\$0		
Total Revenues		\$14,718,492	\$14,099,100	\$14,104,350		



2013 Revenues

EXPENDITURES

			Fiscal Year	
		2013	2012	2011
	Administration	\$1,647,206	\$1,705,511	\$1,493,574
	Dental	\$312,699	\$259,023	\$251,073
	Emergency Preparedness	\$176,027	\$153,045	\$521,529
	Environmental Health	\$2,602,049	\$2,336,113	\$1,850,243
	Health Center Building	\$550,040	\$529,143	\$494,543
	Laboratory	\$902,760	\$725,873	\$641,586
	Personal & Preventive Health	\$4,419,260	\$4,187,002	\$4,536,862
	Substance Abuse	\$3,244,408	\$3,370,241	\$3,489,887
	WIC	\$864,043	\$833,149	\$825,053
Tota	al Expenses	\$14,718,492	\$14,099,100	\$14,104,350



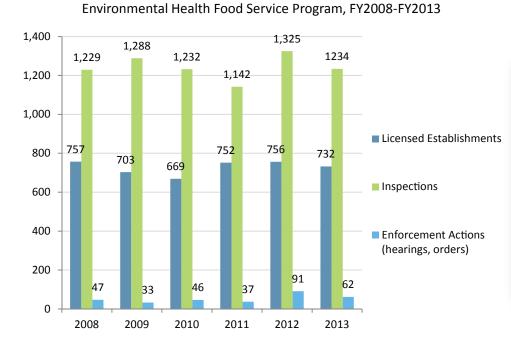
STAFFING

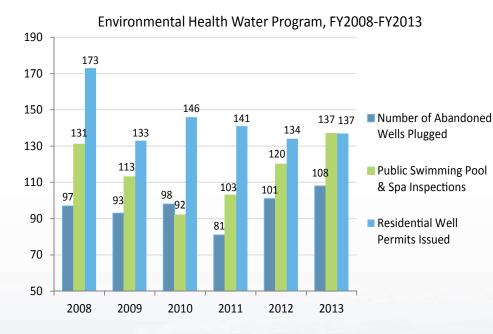
	Fiscal Year					
	2013	2011				
Number of Employees	96	99	103			

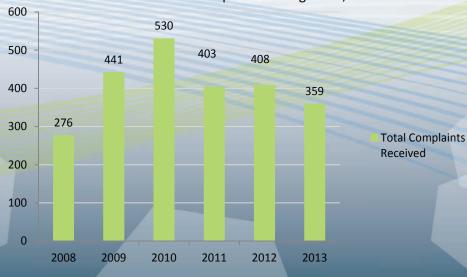
PROGRAMS & SERVICES

Environmental Health Services inspects and assures the safety of a variety of public places from restaurants and swimming pools to private wells and septic systems. Specialized services include lead paint hazard assessment, household hazardous waste collections, pest control, and other disease prevention activities.

	Fiscal Year			
Food Service Program	2013	2012	2011	
Licensed Establishments	732	756	752	
Inspections	1,234	1,325	1,142	
Enforcement Actions (hearings, orders)	62	91	37	
Temporary Food Licenses	455	476	458	
Waste Program				
Sewage System Permits Issued (residential and commercial)	149	145	115	
Evaluations (performance/mortgage/preliminary)	31	33	17	
Landfill Inspections	55	83	73	
Clean Sweep Collections (lbs collected)	16,749	10,132	6,252	
Mercury Collections (Ibs collected)	42	962	1,044	
Household Special Waste Collections (lbs collected)	27,188	16,220	21,525	
Electronic Waste Collections (lbs collected)	11,249	25,985	22,469	
Water Program				
Residential Well Permits Issued	137	134	141	
Number of Abandoned Wells Plugged	108	101	81	
Public Swimming Pool & Spa Inspections	137	120	103	
Shelter & Indoor Air Quality				
Day Care & Adult Foster Care Inspections	68	71	56	
Radon Kits Distributed	237	356	871	
Elevated Blood Lead Level Investigations	2	12	3	
Education				
Participants (septic installers, food handlers, temporary food vendors)	171	162	112	
Healthy Homes and Lead Hazard Control Program				
Applications Received	154	141	33	
Risk Assessments Completed	131	111	16	
Education (skills training and persons educated)	1,931	7,957	1,025	
Complaint Investigations				
Total Complaints Received	359	408	403	









Environmental Health Complaint Investigations, FY2008-FY2013

www.saginawpublichealth.org | 7

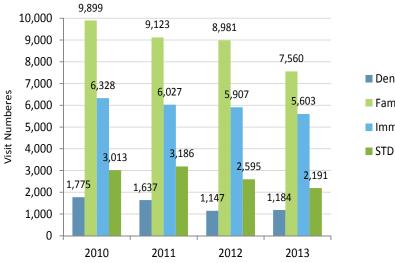
PROGRAMS & SERVICES Discretive Health Services p

Personal and Preventive Health Services provides a wide array of newborn, child, and adult health care services. These include health screenings, communicable disease control, family planning, immunizations, hearing and vision screening, and many other specialized health services for Saginaw County residents.

		Fiscal Year	
Immunization Program	2013	2012	2011
Number of Clinic Visits	5,603	5,907	6,027
Immunizations Administered	10,165	11,551	15,017
County Immunization Coverage Level (children 19-36 months of age)	74%	73%	71%
Family Planning Program			
Number of Clinic Visits	7,560	8,981	9,123
STD/HIV Program			
Number of Clinic Visits (excluding HIV)	2,191	2,595	3,186
Number of HIV Tests Performed	1,356	1,411	1,649
Hearing and Vision Program			
Number of Children Screened for Hearing	13,133	13,185	13,393
Number of Children Screened for Vision	11,232	12,897	11,870
Great Beginnings Healthy Start Program			
Average Monthly Enrollment	163	170	165
Communicable Disease Program			
Number of TB Tests Completed	1,349	1,404	1,329
Children's Special Health Care Program			
Average Monthly Enrollment	653	669	684
Children's Dental Program			
Patient Visits	1,184	1,147	1,637

WIC provides supplemental foods, nutrition education and counseling to pregnant, postpartum and breastfeeding women, infants, and children 1-5 years of age.

	Fiscal Year			
Average Monthly Enrollment	2013	2012	2011	
Pregnant, Breastfeeding, Postpartum Women	1,169	1,244	1,208	
Infants 0-11 Months	1,221	1,279	1,221	
Children 1-5 Years	2,716	2,749	2,756	
Total	5,106	5,272	5,185	

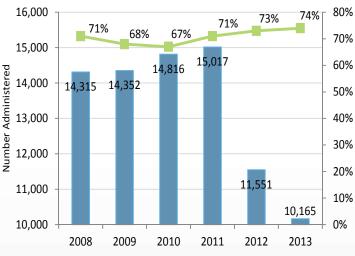


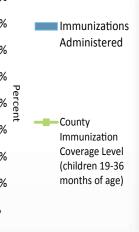
Number of Clinic Visits, FY2010-FY2013



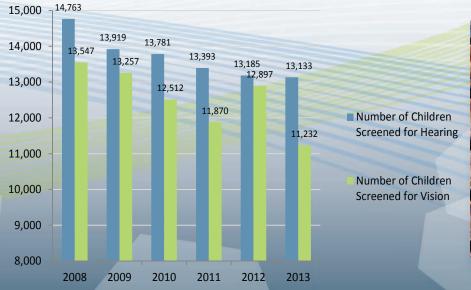


Immunizations Administered, FY2008-FY2013











Hearing and Vision Screening, FY2008-FY2013

PROGRAMS & SERVICES

Health Promotion and Communications manages the Department's public information, marketing, and public relations efforts, and coordinates emergency preparedness planning and response.

		Fiscal Year			
	2013	2013 2012 2011			
Health Education Outreach Events	44	49	263		
Number of People Served	3,546	5,257	8,684		
Educational Literature Distributed	7,151	5,810	3,655		

Our Laboratory is designated as a Michigan Department of Community Health Regional Laboratory and performs a variety of tests for sexually transmitted infections, water quality, and urine drug screening.

	Fiscal Year			
Tests Performed	2013	2012	2011	
Mircrobiology	19,830	21,048	9,387	
Serology	1,265	971	1,587	
Water	14,944	14,226	14,668	
Drugs of Abuse	13,071	5,371	5,390	

The Health Department is the **Substance Abuse Coordinating Agency** for Saginaw County, providing support and referral to a network of treatment and prevention providers.

	Fiscal Year			
Treatment Admissions	2013	2012	2011	
Outpatient	760	683	878	
Detox	311	345	272	
Long-Term Residential	88	70	54	
Short-Term Residential	172	205	253	
Total Clients Served	1,331	1,303	1,457	

REPORTABLE DISEASES

Disease	2013	2012	2011	2010	2009	
AIDS, Aggregate	14	8	4	12	10	
AIDS/HIV Subtotal	14	8	4	12	10	
Campylobacter	11	8	7	6	14	
Cryptosporidiosis	9	10	3	3	2	
Giardiasis	7	11	7	2	6	
Norovirus	3	0	3	5	0	
Salmonellosis	15	17	24	8	7	
Shiga toxin-producing Escherichia coli(STEC)	4	30	3	0	0	
Shigellosis	1	0	10	10	3	
Foodborne Subtotal	50	76	57	34	33	
Flu Like Disease*	11,188	11,843	12,049	4,484	491	
Influenza	319	132	20	1	22	
Influenza, 2009 Novel*	0	0	0	0	207	
Influenza Subtotal	11,507	11,975	12,069	4,485	720	
Meningitis - Aseptic	17	7	20	19	21	
Meningitis - Bacterial Other	1	3	5	1	1	
Streptococcus pneumoniae, Inv	8	3	4	0	1	
Meningitis Subtotal	26	13	29	20	24	
Gastrointestinal Illness*	4,732	5,532	5,219	1,358	0	
Guillain-Barre Syndrome	0	2	2	1	0	
Head Lice*	496	539	499	206	0	
Histoplasmosis	1	6	1	0	0	
Legionellosis	7	4	3	4	1	
Strep Throat*	1,119	1,639	2,455	622	0	
Streptococcus pneumoniae, Drug Resistant	5	1	0	0	0	
Unusual Outbreak or Occurrence	2	1	0	1	9	
Animal Bite	35	59	70	28	8	
Other Subtotal	6,397	7,788	8,250	2,222	22	
Chlamydia (Genital)	1,191	1,238	1,552	1,540	1,086	
Gonorrhea	266	251	202	275	243	
Syphilis - All Forms	11	9	5	10	13	
STD Subtotal	1,468	1,498	1,759	1,828	1,343	
Mycobacterium - Other	2	9	8	1	0	
Tuberculosis	1	1	1	3	0	
Tuberculosis Subtotal	3	10	9	4	0	
Chickenpox (Varicella)	3	0	12	2	0	
Pertussis	1	0	0	10	1	
VZ Infection, Unspecified		7	4	0	0	
Vaccine Preventive Disease Subtotal	5	7	17	12	1	
Hepatitis A	1	3	6	1	0	
Hepatitis B, Acute	0	8	6	3	0	
Hepatitis B, Chronic	21	24	10	30	28	
Hepatitis C, Chronic	150	143	139	123	108	
Viral Hepatitis Subtotal	172	178	163	157	136	

* denotes there has been change in reporting criteria for this disease Source: Michigan Disease Surveillance System (MDSS), Report 4: 5 Year History

SAGINAW COUNTY COMMUNITY HEALTH IMPROVEMENT PLAN 2010-2015



Visit the Publications page at <u>www.saginawpublichealth.org</u> to view the **2012-2013 Progress Report**

PLANNING PARTNERS

- Saginaw County Department of Public Health
- Alignment Saginaw
- Covenant HealthCare
- St. Mary's of Michigan
- Health Delivery, Inc.
- Saginaw County Community Mental Health Authority
- Saginaw Intermediate School District
- Ithe residents of Saginaw County

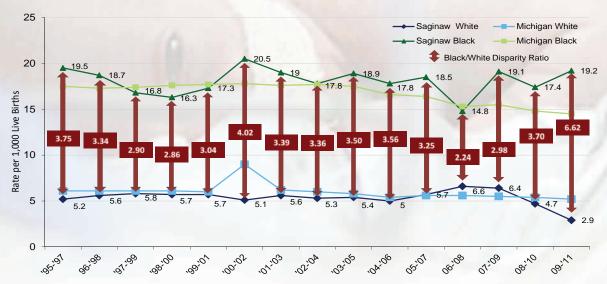
Community Health IMPROVEMENT PRIORITIES

- Infant Mortality
- Obesity
- Behavioral Health (including mental health and substance abuse)
- Chronic Diseases
- Emerging Models of Health Services Delivery

COMMUNITY HEALTH STATUS ASSESSMENT SELECTED INDICATORS

INFANT MORTALITY

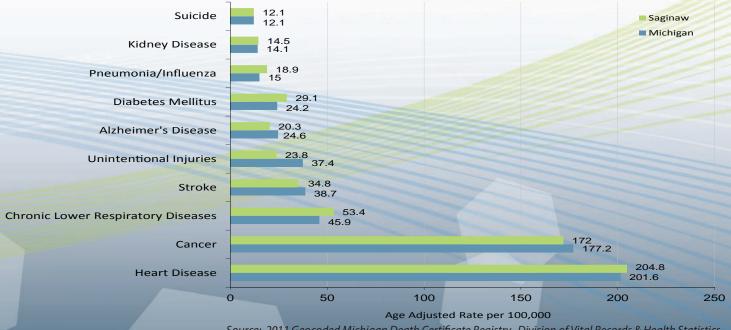
Three-Year Moving Average Infant Mortality Rates by Race, 1995-2011



Source: 2000-2011 Geocoded Michigan Death Certificate Regristries; 2011 Michigan Death Certificate Registry. 2000-2011 Geocoded Michigan Birth Certificates Registries, Division of Vital Records & Health Statistics, Michigan Department of Community Health

CHRONIC DISEASES

Leading Causes of Death, 2011

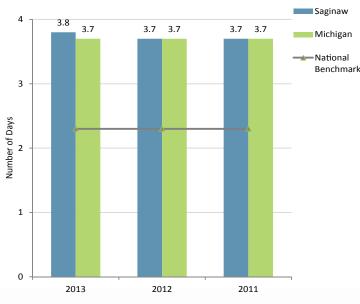


Source: 2011 Geocoded Michigan Death Certificate Registry. Division of Vital Records & Health Statistics, Michigan Department of Community Health

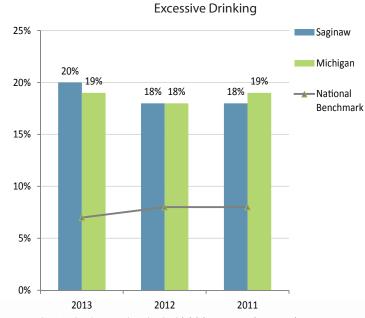
COMMUNITY HEALTH STATUS ASSESSMENT SELECTED INDICATORS

Behavorial Health

Poor Mental Health Days



Description: Average number of mentally unhealthy days reported in the past 30 days (age-adjusted) Source: University of Wisconsin Population Health Institute, County Health Rankings 2013. 2012. 2011.



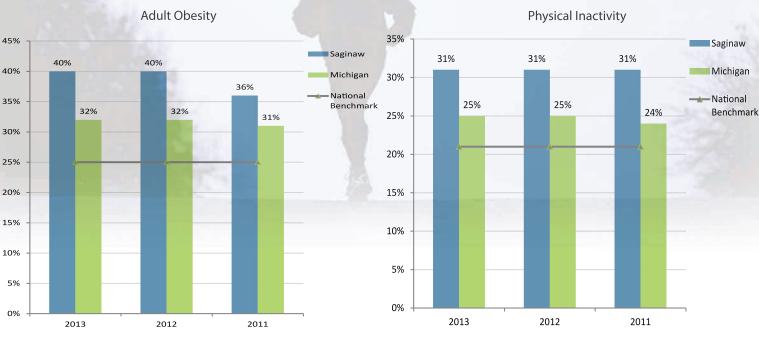
Description: Binge (consuming 4 (women) or 5 (men) alcoholic beverages on a single occassion in the past 30 days) plus heavy (drinking more than one (women) or 2 (men) drinks per day on average) drinking Source: University of Wisconsin Population Health Institute, County Health Rankings 2013. 2012. 2011.



Adult Smoking

Description: Percent of adults that report smoking >= 100 cigarettes and currently smoking Source: University of Wisconsin Population Health Institute, County Health Rankings 2013. 2012. 2011.

OBESITY



Description: Percent of adults that report a Body Mass Index (BMI) >= 30 Source: University of Wisconsin Population Health Institute, County Health Rankings 2013. 2012. 2011.

Description: Percent of adults aged 20 and over reporting no leisure-time physical activity Source: University of Wisconsin Population Health Institute, County Health Rankings 2013. 2012. 2011.

Emerging Models of Health Services Delivery



Description: Percent of population under the age of 65 without health insurance Source: University of Wisconsin Population Health Institute, County Health Rankings 2013. 2012. 2011.

Locations www.saginawpublichealth.org

John D. McKellar, M.P.A. - Health Officer Neill D. Varner, D.O., M.P.H. - Medical Director

SAGINAW

Bennie T. Woodard, Jr. Public Health Center 1600 N. Michigan Avenue Saginaw, MI 48602 989.758.3800

BIRCH RUN

Edward McNamara Health Center 8425 Main Street Birch Run, MI 48415 989.624.9664

CHESANING

Rehmann Health Center 147 S. Saginaw Street Chesaning, MI 48616 989.845.3911

FRANKENMUTH

Covenant HealthCare Building 600 N. Main Street Frankenmuth, MI 48734 989.758.3840

Немгоск

Covenant HealthCare Building 16440 Gratiot Road Hemlock, MI 48624 989.758.3840

ST. CHARLES

St. Charles Health Center 120 N. Vine Street St. Charles, MI 48655 989.865.9400